SPEC PACK BATHROOM COLLECTION

A family owned Australian business

SPEC SHEET

Classic Back to wall, Box Rim Toilet, P-trap

PRODUCT CODE:

- 75C0010A Toilet Suite, Box Rim, Back to Wall
- 75C0010B Toilet Suite, Box Rim, Back to Wall, S-trap set out 80-150mm
- 75C0010C Toilet Suite, Box Rim, Back to Wall, S-trap set out 150-210mm

FEATURES:

- Full vitreous China suite Boxed rim flush wall faced pan
- Soft closing & quick release seat
- Polypropylene seat and lid,
- Chrome dual flush button
- Universal inlet Bottom & Back options
- WELS 4 star rated, 4.6/3.1/3.4L
- S-trap set out, 80mm-150mm, 150mm-210mm available
- AS/NZS 2887:1993 Plastic waste fittings
- AS/NZS 1172:2014 Sanitary plumbing products Water closet pans
- AS/NZS 6400:2016 Water efficient products
- AS/NZS 1976:1992 Virtuous China used in sanitary appliances

OVERALL DIMENSIONS:

575 W x 865 H

WEIGHT: 59.5KG

WARRANTY:

5 years on vitreous china 1 year on fittings & seals 1 year on parts and labour

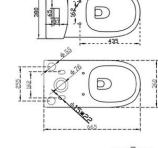


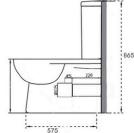


Interior Products



Environmental





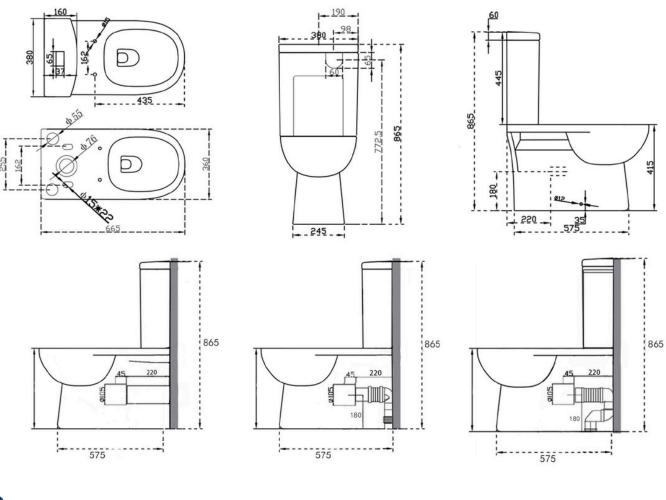
Civil &

Commercial

SPEC PACK BATHROOM COLLECTION



PRODUCT DRAWING





Interior Products Drainage Solutions

Environmental

Civil & Commercial